

## Factory Automation Systems Business Strategy Briefing

~ Overview of FA Systems Business and Growth Strategy ~

# Yoshikazu Miyata Executive Officer and Group President Factory Automation Systems

March 27, 2018

Mitsubishi Electric Corporation



#### **Table of Contents**

#### 1. Business Overview

#### 2. Growth Strategy

- e-F@ctory
- Al Utilization
- Product Strategy
- Regional Strategy

#### 3. Mid-term Business Target



#### 1. Business Overview: Positioning within the Company

#### One of the Growth-driving Businesses

#### **Energy & Electric Systems**

- Power Systems
- Transportation Systems
- Building Systems
- Public systems

### Industrial Automation Systems

Factory Automation (FA)
Systems

Automotive Equipment













#### Information & Communication Systems

- Space Systems
- Defense Systems
- Communications Systems
- Video Monitoring Systems
- IT Solutions

#### **Electronic Devices**

- Power Devices
- High Frequency and Optical Devices
- TFT-LCD Modules

#### **Home Appliances**

- Air-conditioning & Refrigeration Systems
- Housing Equipment
- Kitchen and Other Household Appliances



#### 1. Business Overview: Product Portfolio

#### Comprehensive FA Manufacturer Offering a Wide Range of Products, Services and Solutions

Controllers

**Programmable Controllers** 

HMIs\*1





**Drive Control Devices** 

**AC Servos** 

**Inverters** 

CNCs\*2



**Mechatronics Products** 

**Electrical-discharge Machines** 

Laser-processing Machines

**Robots** 



**Rotating Devices** 

Three-phase Motors, Geared Motors,

**Industrial Fans** 



**Power Distribution** Controllers

Circuit Breakers, Energy-saving Devices, **Electromagnetic Switchgear, Transformers** 













#### 1. Business Overview: Advantages of Products

#### Creating Value by Utilizing Technological Assets



Control (motion, heat, fluid, electric power)

**Power electronics** 

**HMIs** 

Communications

Electromagnetic analysis

**Devices** 

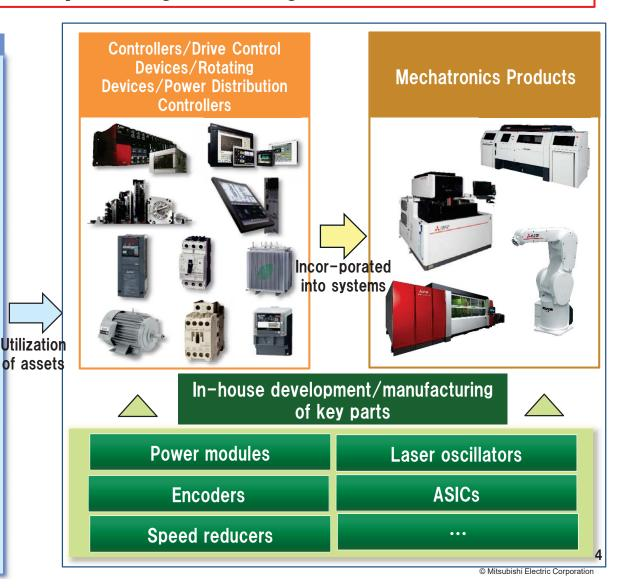
**Encryption** 

Information processing

Sensing

Design


•••





#### 1. Business Overview: Where Our Products Are Used (1)

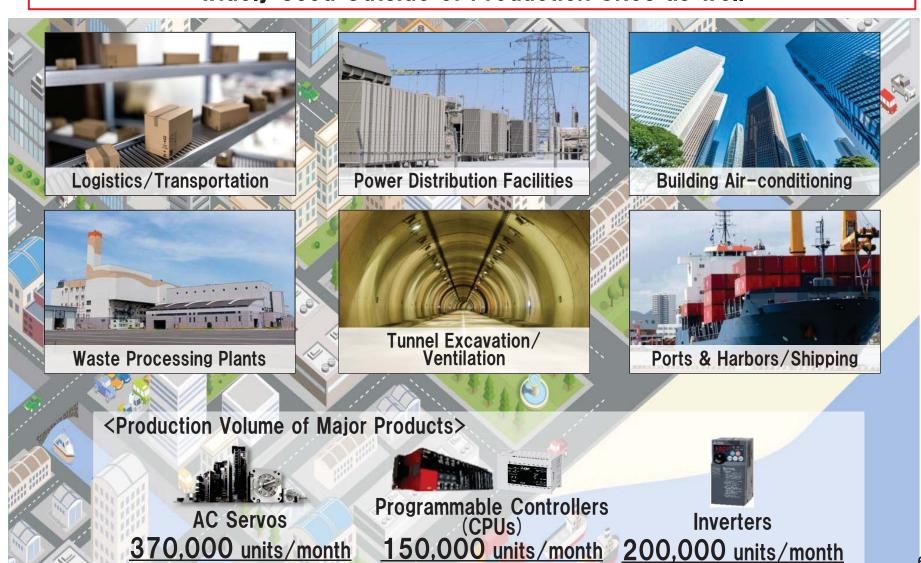
#### Contributing to Improving Customer Product Competitiveness, and Facilitating Automation and Adoption of IoT\*1 at Production Sites





#### 1. Business Overview: Where Our Products Are Used (2)

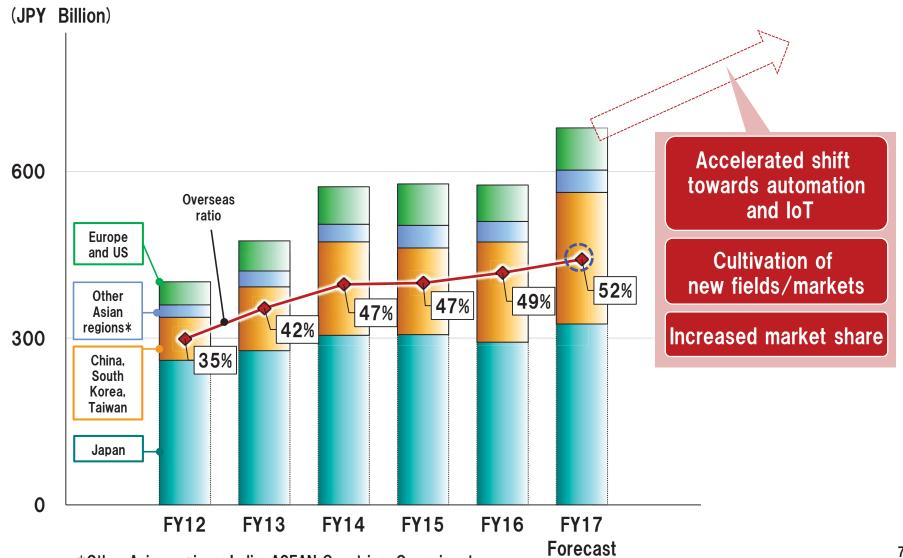
#### Widely Used Outside of Production Sites as Well





#### 1. Business Overview: Trend in Consolidated Sales

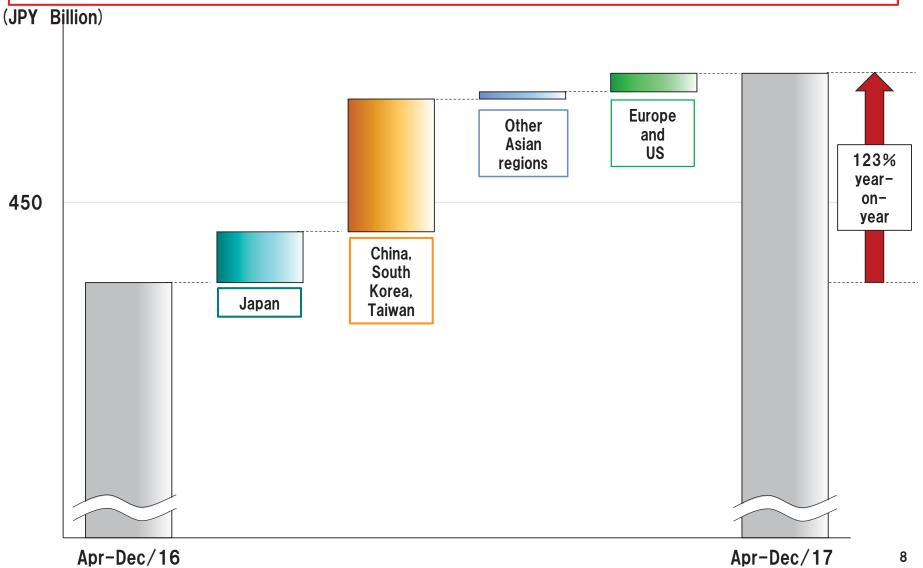
#### New Record Sales Expected Thanks to Strong Capex Demand





#### 1. Business Overview: FY17/Q3 Consolidated Sales

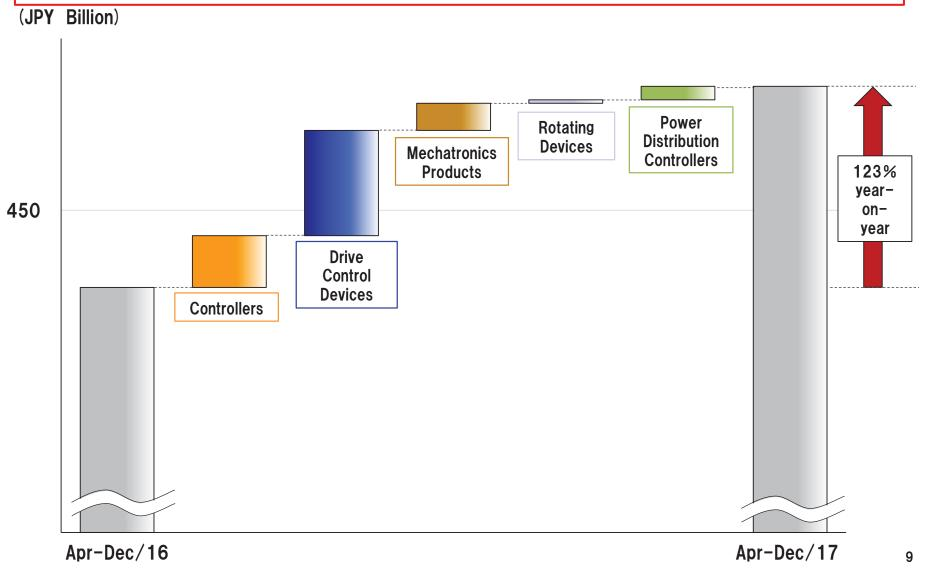
#### Sales Expanded in All Regions, Driven by China, South Korea and Taiwan





#### 1. Business Overview: FY17/Q3 Consolidated Sales

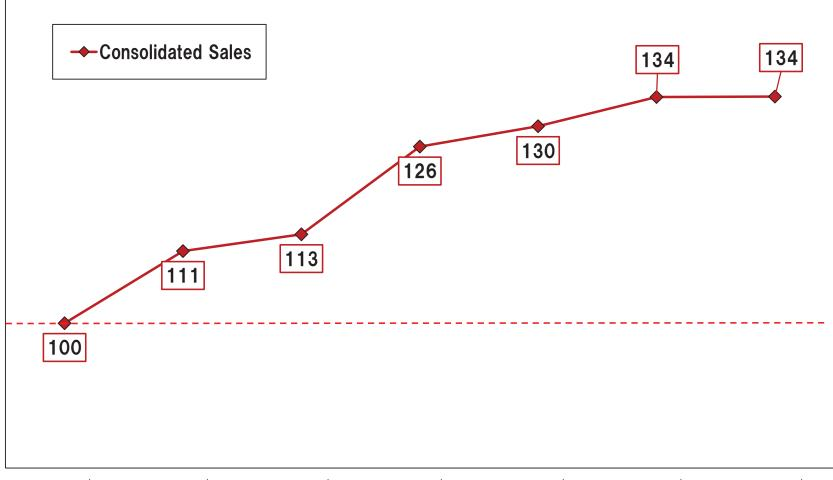
#### Sales Expanded in All Product Categories, Driven by Drive Control Devices





#### 1. Business Overview: Trend in Quarterly Consolidated Sales

### Maintained at High Levels, Mainly for Smartphones, LCDs/OLEDs, Semiconductors and Automotive Components





#### 1. Business Overview: Production Network

#### Production in Overseas Consumption Areas Expanded as Well as in Japan



Mitsubishi Electric Low-Voltage Equipment (Xiamen) Co., Ltd.



Mitsubishi Electric India Pvt. Ltd.



Mitsubishi Electric Automation (Thailand) Co., Ltd.



Second factory became operational (Mar 17) Second factory to be expanded (Oct 18)

**Mitsubishi Electric Automation** Manufacturing (Changshu) Co., Ltd.



**Thailand** (Bangkok)

> Vietnam: (Ho Chi Ming)

Products Co., Ltd. **Mother Factories** 




Mitsubishi Electric Dalian Industrial

Nagoya Works



**Fukuyama Works** 

China (Xiamen)



India

(Pune)



#### 1. Business Overview: R&D Network

#### Maximizing Comprehensive Strengths and Overseas Hubs

#### Corporate Research and Development Group's Research Centers



Information Technology R&D Center (Kamakura City)



Industrial Design Center (Kamakura City)



Advanced Technology R&D Center (Amagasaki City)



Mitsubishi Electric Research Laboratories (US)



Mitsubishi Electric R&D Center Europe (France/UK)

**Boston** 

#### Germany (Dusseldorf)



European FA

Development Center



India FA Development Center

#### China (Dalian)

China (Changshu)

India

(Pune)



FA Development Center No.2 completed (July 2017)

Nagoya Works





North American FA Development Centers

China FA Development Centers



**Fukuyama Works** 

#### **Functions of Overseas Hubs**

- US & Europe: R&D of cutting-edge technologies
- China: Improvement in competitiveness of locally made products
- India: Locally-tailored development activities



#### 1. Business Overview: Sales/Service Network

#### **Extensive Sales/Service Network Covering 94 Countries Worldwide**

#### **Business Sites Added in FY17**

- Mexico Queretaro FA Center (17/5)
- Mexico Monterrey FA Center (17/5)


#### **Overseas Service Functions**

- Product training
- Response to technical inquiries
- Supply of parts for repairs and service















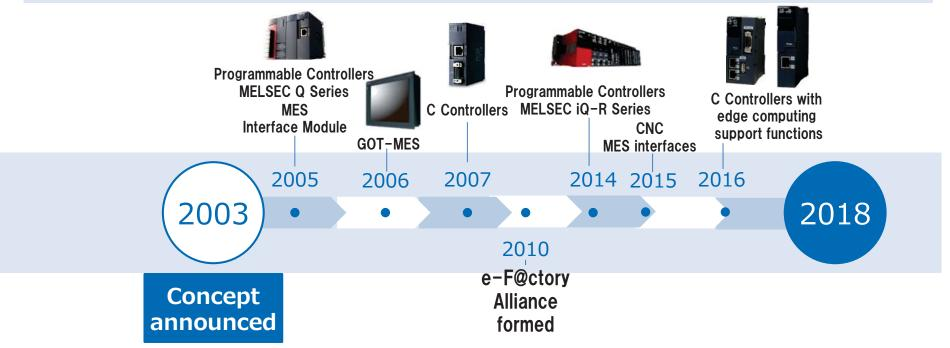


#### **Concept Advocated Since 2003**

FA-IT Integrated Solution Proposing solutions for manufacturing that stays



one step ahead by reducing total cost of development, production and maintenance through the utilization of FA and IT technologies





### Expertise Accumulated Inside/Outside of the Company, and Alliances with a Wide Variety of Partners

#### Track Record of Introducing to MELCO Production Lines and Customers' Model Lines

Over **7,700** cases











**Examples of introducing various applications** 

Changshu Innovation Center for Green & Intelligent Manufacturing (China)

2013 Nagoya Works substrate mounting line



2017

Mitsubishi Electric Automation Manufacturing (Changshu) Co., Ltd. servo motor assembly line



2018

Power Distribution
Systems Center
vacuum
interrupters (VI)
and vacuum circuit
breakers (VCB) factory



Mitsubishi Electric Corporation production lines

#### **Wide Variety of Partners**



Approx. 610 participating companies\*1

- Software partners (approx. 150)
- SI partners (approx. 310)
- Equipment partners (approx. 150)



Approx. **3,300** participating companies\*1

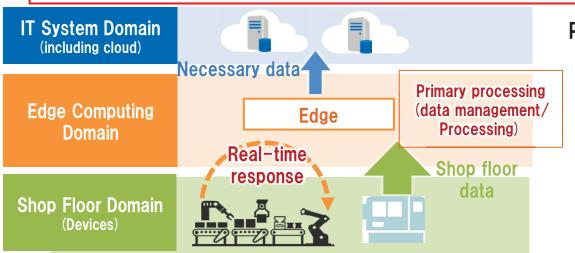
Approx. **1,800** connectable products\*1

CC-Link Partner Association\*2

- \*1 No. of partner companies and connectable products as of March 2018.
- \*2 Organization promoting industrial network, CC-Link 15



#### Edge Computing - The Key to Using IoT



Primary processing of shop floor data Feedback made close to shop floor

- **1**Simultaneous operationsimproved
- 2 Security ensured
- **3** Communication volume reduced

Reference: Ministry of Economy, Trade and Industry/Commerce and Information Policy Bureau/Information Economy Subcommittee/Industrial Structure Council's "Working Group on Distribution Strategy (First Session)"

#### Open Software Platform for Edge Computing Domain



Edgecross is an open software platform for the edge computing domain, which originated in Japan. It was created by Edgecross Consortium members, who interact outside the boundaries of corporations and industries with the aim of achieving FA-IT collaboration.

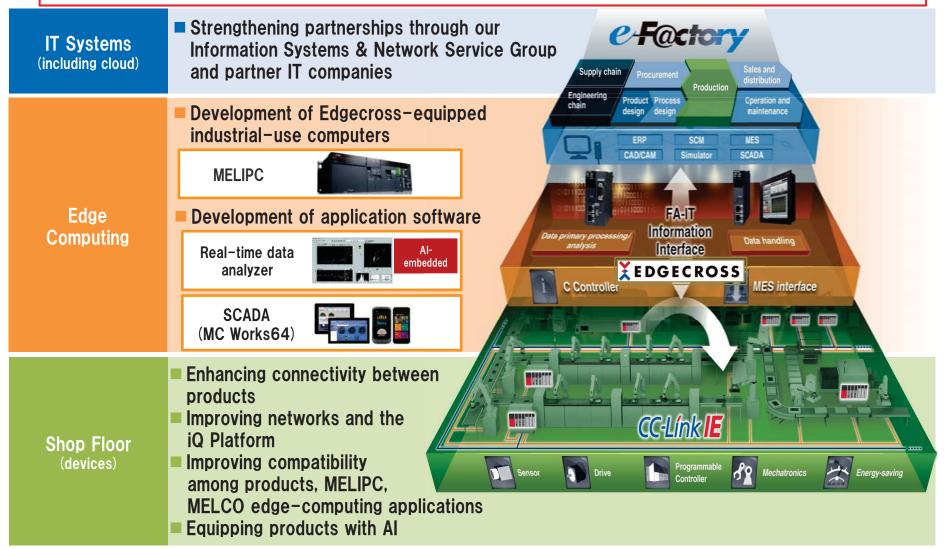


- Operates on any industrial-use computer regardless of manufacturer
- All data on shop floor collected
- Real-time diagnosis and feedback

- Modeling shop floor
- Seamless connectivity between FA and IT systems
- Utilizing wide variety of applications in the edge computing domain



#### **Enhance Solution Proposal Capability through Utilization of Edgecross**

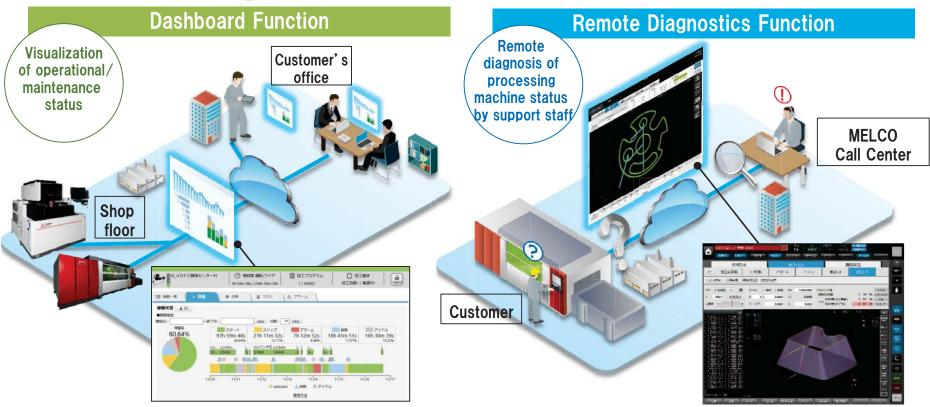




#### Mitsubishi Electric Service Solution That Takes Advantage of IoT



Production/Maintenance Support Service for Electrical-discharge/Laser Sheet Metal Processing Machines Offered through IoT Utilization



Service launched in Japan (April 2016)
Total applicable machines: 600 units



Service to be introduced overseas beginning FY18



#### 2. Growth Strategy: Al Utilization

### Create "Smart Factories" Utilizing Mitsubishi Electric Al Technologies and Shop Floor Knowledge

Mitsubishi Electric Al Technologies



#### **Deep Learning**

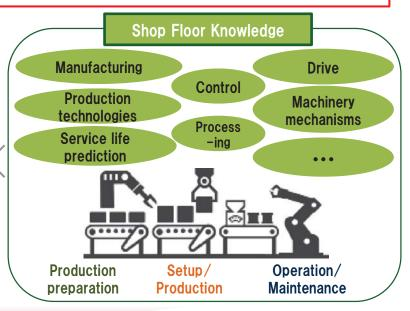
More compact algorithms

#### Reinforced Learning

More efficient learning through utilization of device domain knowledge

#### Big Data Analysis

More efficient chronological data analysis through utilization of device domain knowledge



#### Applied to 7 models in FY18

#### **◆**Advantages of AI embedded Systems



Reduces start-up time: Set-up time for facilities and production lines



Improves yields/utilization rates by analyzing test results and operational status



Advises optimal maintenance timing by predicting possible equipment breakdown



#### 2. Growth Strategy: Product Strategy

#### **Enhance Product Lineups and Connectivity between Products**

	Product Development Policies	
Controllers	<ul> <li>Enhance lineups of programmable controllers, MELIPC and HMIs</li> <li>Improve engineering environment in pursuit of user-friendliness</li> </ul>	MELIPC links
Drive Control Devices	<ul> <li>AC Servos: Develop next series and improve basic performance</li> <li>CNCs: Enhance functions by utilizing cutting-edge technologies and improving operability</li> <li>Inverters: Enhance the range of large-capacity products</li> </ul>	Enhanced iQ Platform  Connectivity between products
Mechatronics Products	<ul> <li>Electrical-discharge machines: Enhance product appeal in the area of high-precision processing</li> <li>Laser-processing machines: Enhance product appeal in the fiber area</li> <li>Robots: Develop robots capable of working with humans in pursuit of user-friendliness</li> </ul>	Enhanced networks  Improved safety functions
Rotating Devices	■ Three-phase motors: Strengthen ability to meet overseas regulations for high-efficiency operation	Maisart- equipped
Power Distribution Controllers	<ul> <li>Circuit breakers/Electromagnetic switchgear: Enhance product lineups for overseas markets</li> <li>Transformers: Enhance product appeal through improved efficiency</li> </ul>	20



#### 2. Growth Strategy: Regional Strategy (Japan)

#### Reinforce Business Networks for the Base-load Market

- ◆ East Japan FA Solution Center (tentatively named) to be opened (July 2018, Akihabara)
  - Exhibit products/solutions, Users' school, User application testing
- New division dedicated to solution business established (April 2017, approximately 150 staff members)
  - 1. Solutions Business Division
  - 2. Dedicated sales teams (7 locations throughout Japan)
- ◆ Strengthen partnerships with sales partners/customers
  - 1. Equipment Distributors Association (celebrating 50th anniversary in FY18)
    - 1 Equipment distributors: approx. 200 companies
    - 2 Equipment dealers: approx. 400 companies
  - 2. 「RyoBankai」 (celebrating 50th anniversary in FY19) Switchboard/Control panel manufacturers: approx. 500 companies
  - 3. FATEC Club
    User members: approx. 16,000
  - 4. Mitsubishi Electric FA Product Information Site Registered users: approx. 300.000





<Exterior/User school (illustrative purpose only>



< Equipment Distributors Association nationwide meeting>



#### 2. Growth Strategy: Regional Strategy (China)

### Enhance Resources for Sales, Development, Production and Services in China as the Priority Overseas Market

- ◆ Establish our position in IoT market using Chinese government's guideline "Made in China 2025" as a spring board
  - 1. Participate in government-sponsored seminars as a lecturer
- 2. Establish relationships with relevant government sectors
- ◆ Expand e-F@ctory usage in government projects ITEI\* Intelligent Production Model Line constructed (November 2017)

\*ITEI:Instrumentation Technology and Economy Institute

- ◆ Strengthen local network to understand trend towards automation and IoT
  - 1. Substantial increase in number of staff for sales, production, design and service
  - 2. Increase number of e-F@ctory staff at sales companies
  - 3. Reinforce sales bases for focus segments (e.g., government's investment promotion regions)
  - 4. Increase number of models manufactured in the consumption areas and expand locally procured materials





<e-F@ctory seminar>





<ITEI Model Line>

<China International Industry Fair>



Approx. 2,600 (up 400 from FY17)



Approx. 50 (2x from FY17)



FY18: 4 locations (Hefei and others)



FY18: Robots

ASEAN



#### 2. Growth Strategy: Regional Strategy (South Korea, Taiwan/ASEAN)

Korea/Taiwan - Maintain/Expand top-class share by winning projects in key segments

ASEAN – Strengthen business networks in anticipation of local company growth and additional investment by Japanese companies

#### **◆** Expand e-F@ctory partnerships

1. South Korea/Taiwan e-F@ctory Alliance formed (March 2018)

Partner Target No.
South Korea: 70 companies
Taiwan: 70 companies



- 1 MOU concluded with Taiwan Ministry of Economic Affairs for promotion of IoT (June 2017)
- 2 e-F@ctory demonstration model exhibited at IoT experimental exhibition held in Taichung City

#### **♦** Key segments

Smartphones, LCDs/OLEDs, Semiconductors, Lithium-ion batteries, machine tools

#### **♦ Strengthen business networks**

Reinforce business networks utilizing comprehensive sales company, and expand and improve local sales network


#### **♦** Key segments

Automobiles/Automotive components (including local Japanese affiliate companies). food processing and instrumentation





<e-F@ctory Alliance formed>



<MOU concluded with Taiwan Ministry of Economic Affairs>





## 2. Growth Strategy: Regional Strategies (India, Europe and Americas)

India – Strengthen Business Networks in Anticipation of Economic Growth and Sophistication of Manufacturing Europe and Americas – Improve Position by Gaining Market Share in Key Segments/Regions

#### **◆** Strengthen business networks

- 1. Expand sales network to north and central regions (e.g., Rajasthan)
- 2. Examination of setting up of new production base (see p.25)
- Key segments

Automobiles, food processing, pharmaceuticals, machine tools, and instrumentation

 Contribute to advancements in manufacturing through "Made in India" movement

Active participation in government-sponsored events (e.g., attract foreign investment)



- 1. European FA Development Center: participate in Industrie 4.0 related working group
- 2.North American FA Development Centers: Utilize new San Jose Center





<Mitsubishi Electric booth visited by Prime Minster Narendra Modi>



Collect Industrie4.0-related information and develop relevant technologies



Research technological trends in Al. AR. etc.

◆ Enhance development activities to meet local needs in Europe and US

Europe: Foods, automobiles and instrumentation; Americas: Automobiles, air-conditioning and sanitation

**♦** Key regions

Europe: Southern Europe, central and eastern Europe and Turkey: Americas: US Midwest and Mexico



#### 2. Growth Strategy: Production Strategy

### Strengthen Production Network and Establish Stable Supply Network to Achieve Mid-term Business Target

- **♦** Increase production capacity
- 1. Increase AC servos production

March 2018 480,000 units/month (170% compared to FY16)

2. Increase
Programmable
Controllers production

June 2018 190,000 units/month (160% compared to FY16)

- 3. Increase robots production
- June 2018
  Production started in China (Changshu)
- ◆ Procurement of parts and materials, and securing the workforce (labor)
  - 1. Strengthen relationships with key suppliers in cooperation with procurement divisions across the company and diversify suppliers of parts and materials
  - 2. Aggressively promote recruitment and improve employee satisfaction (e.g., upgrade welfare facilities)
- ◆ Reinforce production network to achieve mid-term business targets

Japan

Nagoya Works: Strengthen production network

- 1. Consider purchasing site for factory in Chubu region (FY18)
- 2. Construction of new factory building/office block (FY19-)

Overseas

Strengthen production network in consumption areas

- 1. Expand production bases in Changshu and Dalian areas in China
- 2. Consider establishing new production base (India)

◆ Establish Stable Supply Network Improve and extend inventories of key parts and products

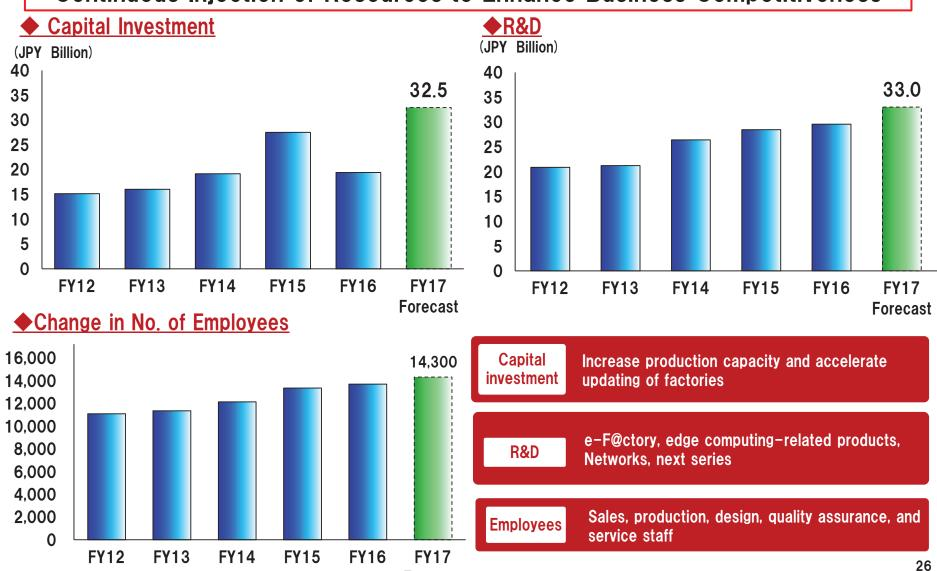


Reinforce BCP measures/Learn to manage sharp fluctuations in demand



### 2. Growth Strategy: Injection of Resources and Increase Workforce

#### Continuous Injection of Resources to Enhance Business Competitiveness



**Forecast** 



#### 2. Growth Strategy: M&As

- 1 Complement Product Groups, Technological Fields, Etc.
- 2 Ensure Sales/Service Networks, and 3 Obtain New Clientele

#### ◆Major M&As carried out in past five years (including joint capital investments)

Strengthening of Technological Prowess			
Country	Case	Aim	
Japan	Making AnyWire Corporation a subsidiary	Strengthen sensor network	
US	Acquisition of a stake in ICONICS	Expand SCADA product lineup	
Germany	Acquisition of KH-Automation	Enhance solution proposal capability	
Japan	Acquisition of assets of Dura Systems Corporation	Enhance product development capability in edge computing	
Japan	Takeover of part of business of NIPPON DENNO Co., Ltd.	Enhance product development capability in edge computing	

Expansion of Sales Networks			
Country	Case	Aim	
India	Acquisition of MESSUNG	Expand sales channels and enhance product development function	
Turkey	Acquisition of GTS	Expand Turkish business	
Thailand	Acquisition of F.A.TECH	Enhance sales function	
Japan/ Asia	Making SETSUYO ASTEC Corporation a subsidiary	Enhance sales network and expand business in ASEAN/Taiwanese markets	
Russia	Takeover of ETS	Enhance business network	

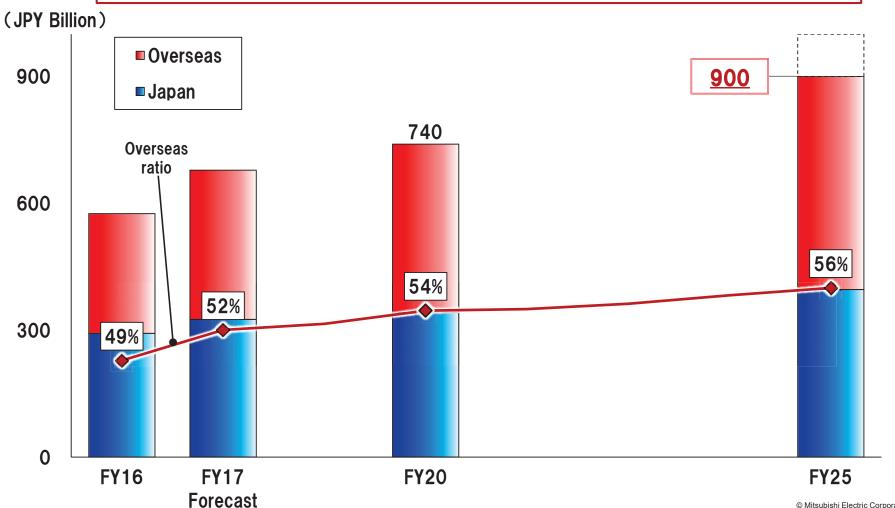
Strengthened technical prowess: 11 cases in total

Expanded sales channels: 8 cases in total



#### 3. Mid-term Business Target

### **FY25** Business Target Consolidated Sales:¥900 billion+





## Changes for the Better

#### **Cautionary Statements**

The expectation of operating results herein and any associated statement to be made orally with respect to the Company's current plans, estimates, strategies and beliefs, and any other statements that are not historical facts are forward-looking statements. Words such as "expects," "anticipates," "plans," "believes," "scheduled," "estimated," "targeted," along with any variations of these words and similar expressions are intended to identify forward-looking statements that include but are not limited to projections of revenues, earnings, performance and production. While the statements herein are based on certain assumptions and premises that the Company trusts and considers to be reasonable under the circumstances to the date of announcement, you are requested to kindly take note that actual operating results are subject to change due to any of the factors as contemplated hereunder and/or any additional factor unforeseeable as of the date of this announcement.

Such factors materially affecting the expectations expressed herein shall include but are not limited to the following. As such, additional factors may arise at any given time.

- 1. Any change in worldwide economic and social conditions, as well as laws, regulations, taxation and other legislation
- 2. Changes in foreign currency exchange rates, especially yen/dollar rates
- 3. Changes in stock markets, especially in Japan
- 4. Changes in balance of supply and demand of products that may affect prices and volume, as well as material procurement conditions
- 5. Changes in the ability to fund raising, especially in Japan
- 6. Uncertainties relating to patents, licenses and other intellectual property, including disputes involving patent infringement
- 7. New environmental regulations or the arising of environmental issues
- 8. Defects in products or services
- 9. Litigation and legal proceedings brought and contemplated against the Company or its subsidiaries and affiliates that may adversely affect operations or finances
- 10. Technological change, the development of products using new technology, manufacturing and time-to-market
- 11. Business restructuring
- 12. Incidents related to information security
- 13. Occurrence of large-scale disasters including earthquakes, typhoons, tsunami, fires and others
- 14. Social or political upheaval caused by terrorism, war, pandemic by new strains of influenza and other diseases, or other factors

